

AMC526/AMC526C - AMC Dual ADC, Virtex-7, 12-Bit @ 2.6 GSPS



KEY FEATURES

- Single module, mid-size per AMC.0
- · Conduction cooled version available
- Dual ADC, 12-Bit @ 2.6 GSPS (AD9625) in single module, mid-size
- Xilinx Virtex-7 690T FPGA in FFG-1761 package
- Quad bank QDR-II+ memory (576 Mb total) and 1Gb DDR3
- AMC Ports 4-11 are routed to FPGA per AMC.1, AMC.2 and AMC.4 (PCIe, SRIO, XAUI, etc. are FPGA programmable)
- AMC Ports 12-15 and 17-20 optionally routed to the FPGA
- Internal, external or backplane clock with onboard Wideband PLL
- IPMI 2.0 compliant

Advanced MC TM

Benefits of Choosing VadaTech

- High performance ADC (AD9625)
- Flexible clocking
- Fast local buffer (36-bit wide)
- BSP support and example code
- Strong mil/aero support
- Electrical, mechanical, software, and system-level expertise in house
- Full system supply from industry leader
- AS9100 and ISO9001 certified company

The AMC526 provides dual-channel ADC with sample rates up to 2.6 GSPS, making it suitable for signal capture/analysis applications such as COMINT/SIGINT, radar, research and instrumentation. The onboard Virtex-7 690T is suitable for local signal processing and data reduction prior to transfer out via the backplane using PCIe, SRIO or Ethernet.

The AMC ports 12-15 and 17-20 are optionally routed to the FPGA from the AMC connector, providing the user with flexibility to support custom high-bandwidth interconnects between compatible FPGA modules (depending on backplane capabilities). The FPGA is supported by Flash memory for boot image storage, four banks of QDR-II+ for fast data buffering and a further bank of DDR3 for local data.

TCLKA-D are routed to the FPGA via an onboard clock and jitter cleaner while FCLK is routed directly. The module includes a very flexible clocking sub-system, supporting internal or external (backplane or front panel) clock source with internal PLL/jitter cleaner.

The AMC526 is available in both air-cooled (MTCA.0 and MTCA.1) and rugged conduction-cooled (MTCA.2 or MTCA.3) versions.

See <u>VadaTech ADI Offerings</u> for the advantages of using our products during application development.

AMC526/AMC526C - AMC Dual ADC, Virtex-7, 12-Bit @ 2.6 GSPS

REFERENCE DESIGN

VadaTech provides a reference design implementation for our FPGAs complete with VHDL source code and configuration binaries. The reference design focuses on the I/O ring of the FPGA to demonstrate low-level operation of the interconnections between the FPGA and other circuits on the board and/or backplane. It is geared to prove out the hardware for engineering/factory diagnostics and customer acceptance of the hardware, but it does not strive to implement a particular end application.

AMC526

BLOCK DIAGRAM

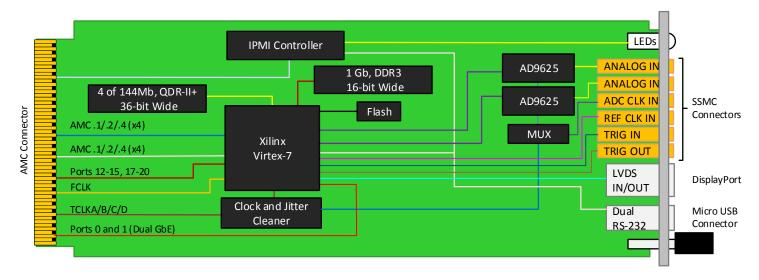


Figure 1: AMC526 Block Diagram

FRONT PANEL

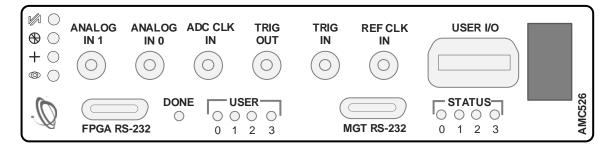


Figure 2: AMC526 Front Panel



AMC526C

BLOCK DIAGRAM

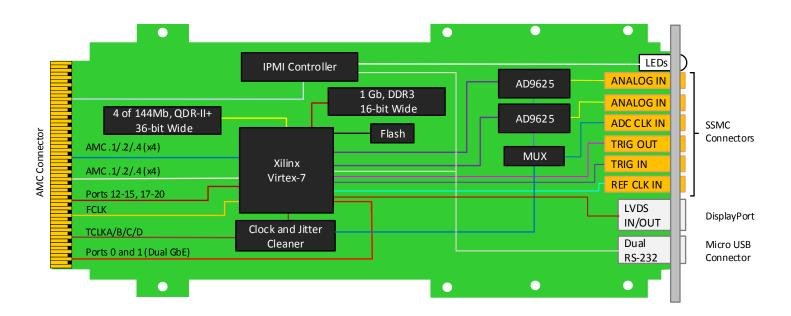


Figure 3: AMC526C Block Diagram

FRONT PANEL

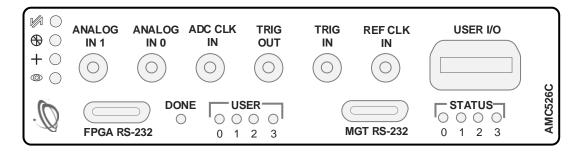


Figure 4: AMC526C Front Panel



SPECIFICATIONS

Architecture		
Physical	Dimensions	Single module, mid-size (full-size optional)
•		Width: 2.89" (73.5 mm)
		Depth 7.11" (180.6 mm)
Туре	AMC FPGA Carrier	Xilinx Virtex-7 device
		576 Mb QDR-II+ (36-bit)
Standards		
AMC	Туре	AMC.1, AMC.2, and AMC.4 (FPGA programmable)
Module Management	IPMI	IPMI v2.0
PCle	Lanes	Dual x4 via FPGA to AMC or x8
Ethernet	GbE	Dual GbE
Configuration		
Power	AMC526	~40W typical (FPGA code dependent)
Environmental	Temperature	Operating temperature: -5° to 45° C (55°C for limited time, performance restrictions may apply), industrial and extended versions also available (See environmental spec sheet)
		Storage Temperature: –40° to +85°C
	Vibration	Operating 9.8 m/s ² (1.0G), 5 to 500 Hz
	Shock	30Gs on each axis
	Relative Humidity	5 to 95% non-condensing
Front Panel	Interface Connectors	Front panel ADC, CLK/TRIGIN, MGT RS-232,
	LEDs	IPMI management control
		4 user defined LEDs, 5 general status LEDs
	Mechanical	Hot-swap ejector handle
Software Support	Operating System	Linux (consult VadaTech for other options)
Other		
MTBF	MIL Hand book 217-F @ TBD Hrs	
Certifications	Designed to meet FCC, CE and UL certifications where applicable	
Standards	VadaTech is certified to both the ISO9001:2015 and AS9100D standards	
Warranty	Two (2) years, see VadaTech Terms and Conditions	

INTEGRATION SERVICES AND APPLICATION-READY PLATFORMS

VadaTech has a full ecosystem of ATCA and MTCA products including chassis platforms, shelf managers, AMC modules, Switch and Payload Boards, Rear Transition Modules (RTM), Power Modules, and more. The company also offers integration services as well as pre-configured Application-Ready Platforms. Please contact VadaTech Sales for more information

Trademarks and Disclaimer

The VadaTech logo is a registered trademark of VadaTech, Inc. Other registered trademarks are the property of their respective owners. AdvancedTCA $^{\text{TM}}$ and the AdvancedMC $^{\text{TM}}$ logo are trademarks of the PCI Industrial Computers Manufacturers Group. All rights reserved. Specification subject to change without notice.



ORDERING OPTIONS

AMC526 - ABC - DEF - GHJ

A = RF Direct Clock sampling

0 = Front panel

1 = Onboard Wideband PLL

B = Ports 12-15 and 17-20

0 = To FPGA

1 = Not Routed

C = Front Panel

1 = Reserved

2 = Mid-size

3 = Full-size

4 = Reserved

5 = Mid-size, MTCA.1 (captive screw)

6 = Full-size, MTCA.1 (captive screw)

D = FPGA

0 = Reserved

1 = Reserved

2 = XC7VX690T

E = FPGA Speed

1 = Reserved

2 = High

3 = Highest

F = PCle Option

0 = No PCle

1 = PCle on Ports 4-7

2 = PCle on Ports 8-11

3 = PCle on Ports 4-11

G = Clock Holdover Stability

0 = Standard (XO)

1 = Stratum-3 (TCXO)

H = Sampling Rate

0 = 2.5 GSPS

1 = 2.6 GSPS

J = Temperature Range and Coating

0 = Commercial (-5° to +55°C), No coating

1 = Commercial (–5° to +55°C), Humiseal 1A33 Polyurethane

2 = Commercial (-5° to +55°C), Humiseal 1B31 Acrylic

 $3 = \text{Industrial } (-20^{\circ} \text{ to } +70^{\circ}\text{C}), \text{ No coating}$

4 = Industrial (-20° to +70°C), Humiseal 1A33 Polyurethane

5 = Industrial (–20° to +70°C), Humiseal 1B31 Acrylic

6 = Extended (–40° to +85°C), Humiseal 1A33 Polyurethane

7 = Extended (-40° to +85°C), Humiseal 1B31 Acrylic

AMC526C - ABC - DEF - GHJ

A = RF Direct Clock sampling

0 = Front panel

1 = Onboard Wideband PLL

B = Ports 12-15 and 17-20

0 = To FPGA

1 = Not Routed

C = Ruggedization Level*

0 = No ruggedization

1 = Contact Vadatech

2 = Contact Vadatech

3 = Contact Vadatech

D = FPGA

0 = Reserved

1 = Reserved

2 = XC7VX690T

E = FPGA Speed

1 = Reserved

2 = High

3 = Highest

F = PCle Option

0 = No PCle

1 = PCle on Ports 4-7

2 = PCle on Ports 8-11

3 = PCle on Ports 4-11

G = Clock Holdover Stability

0 = Standard (XO)

1 = Stratum-3 (TCXO)

H = Sampling Rate

0 = 2.5 GSPS

1 = 2.6 GSPS

J = Temperature Range and Coating**

0 = Commercial (-5° to +55°C), No coating

1 = Commercial (–5° to +55°C), Humiseal 1A33 Polyurethane

2 = Commercial (-5° to +55°C), Humiseal 1B31 Acrylic

 $3 = \text{Industrial } (-20^{\circ} \text{ to } +70^{\circ}\text{C}), \text{ No coating}$

4 = Industrial (-20° to +70°C), Humiseal 1A33 Polyurethane

5 = Industrial (-20° to +70°C), Humiseal 1B31 Acrylic

6 = Extended (–40° to +85°C), Humiseal 1A33 Polyurethane

7 = Extended (-40° to +85°C), Humiseal 1B31 Acrylic

Notes:

www.vadatech.com

^{*} Ruggedization level is per the MTCA.2 and MTCA.3 specification

^{**}Conduction cooled; temperature is at edge of module. Consult factory for availability.

AMC526/AMC526C - AMC Dual ADC, Virtex-7, 12-Bit @ 2.6 GSPS

RELATED PRODUCTS







VT899 Cube Chassis

FMC223 High Speed FMC for DAC

VT872 ½ ATR Short, 6 AMC Conduction Cooled Chassis

CONTACT US

VadaTech Corporate Office

198 N. Gibson Rd. Henderson, NV 89014 Email: info@vadatech.com Telephone: +1 702 896-3337

Fax: +1 702 896-0332

Asia Pacific Sales Office

7 Floor, No. 2, Wenhu Street, Neihu District, Taipei 114, Taiwan Email: info@vadatech.com

Telephone: +886-2-2627-7655 Fax: +886-2-2627-7792

VadaTech European Sales Office

VadaTech House, Bulls Copse Road, Southampton, SO40 9LR Email: info@vadatech.com

Telephone: +44 2380 016403

