FMC239

75 MHz to 6 GHz Quad Versatile Wideband Transceiver (MIMO), FMC



Key Features

- Complete transceiver signal chain solution using Dual Analog Devices (ADRV9009) on a single-wide FMC
- Frequency range 75 MHz to 6 GHz, receiver BW up to 200 MHz and transmitter synthesis BW up to 450 MHz
- Onboard clocking with multi-card synchronization capability. BSP sync's dual ADRV9009 as standard
- Compatible with Analog Devices design tools for ADRV9009
- MIMO transceiver is Time Domain Duplex (TDD) for 3G/4G/5G
- FPGA Mezzanine Card (FMC) per VITA 57

Benefits

- Ideal for 3G/4G/5G SDR applications with wideband range versatility
- Transmit channels and receive channels sync'd across both ADRV9009 as standard
- High modulation accuracy with ultralow noise
- Array of FMC's and FMC carriers available from VadaTech
- Electrical, mechanical, software, and system-level expertise in house
- Full system supply from industry leader
- AS9100 and ISO9001 certified company





FMC239

The FMC239 is a FPGA Mezzanine Card (FMC) per VITA 57.1 standard. This low powered unit boasts a small footprint and utilizes two ADRV9009 highly integrated, wideband RF transceivers. VadaTech BSP supports TX sync and RX sync across the transceivers.

The ADRV9009 features dual channel Transmitters (TX) and Receivers (RX) with integrated synthesizer and digital signal processing functions. Each complete RX and TX subsystem includes DC offset correction, Quadrature Error Correction (QEC), and programmable digital filters. The transceivers also provide Automatic Gain Control (AGC) and flexible external gain control modes, allowing significant flexibility in setting system level gain dynamically.

The FMC239 operates within the 75 MHz to 6.0 GHz frequency range, covering most licensed and unlicensed bands. The clocking is via the front panel or an internal clock. This makes the FMC239 an ideal choice for the development and/or deployment of advanced RF solutions.

The VadaTech family of Multiple Input Multiple Output (MIMO) modules are the most versatile FMCs of this type on the market.



Figure 1: FMC239

Block Diagram

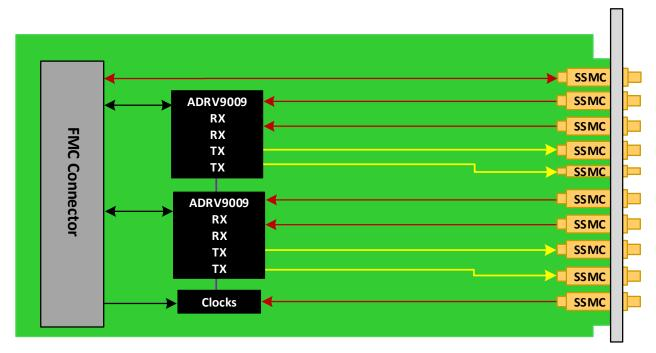


Figure 2: FMC239 Functional Block Diagram

Front Panel

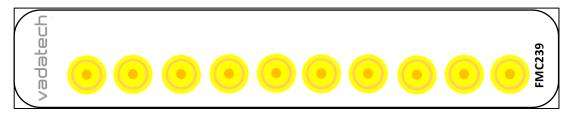


Figure 3: FMC239 Front Panel

Supported Software

The FMC239 is compatible with Analog Devices design tools for ADRV9009.

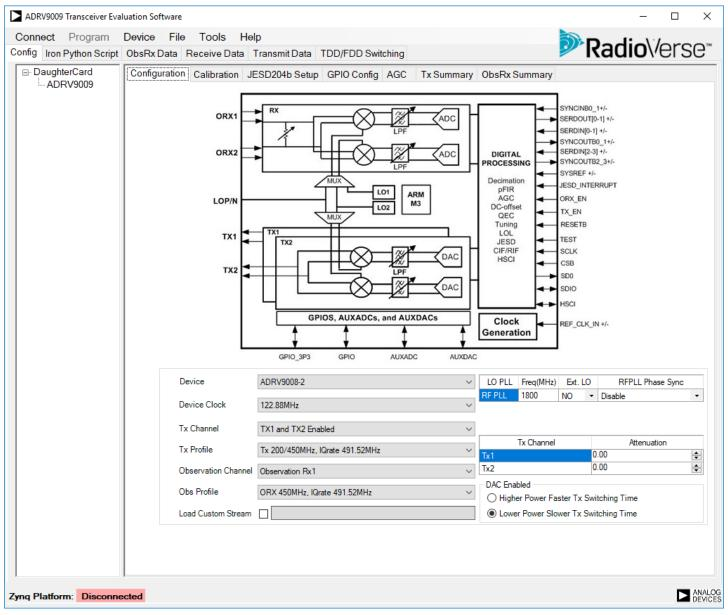


Figure 4: FMC239 Compatible Design Tools for ADRV9009

Specifications

Architecture			
Physical	Dimensions	Single Module	
•		Width 2.71" (69 mm)	
		Depth 3.01" (76.5 mm)	
Туре	FMC	Quad wideband transceiver (dual ADRV9009)	
		FMC connector	
Standards			
FMC	VITA 57	ANSI/VITA 57.1-2008	
Configuration			
Power	FMC239	11W	
Performance	Broadband transmitter	Tuneable range from 75 MHz to 6 GHz, maximum synthesis bandwidth 450 MHz	
		Transmitter attenuation power control range: 0 to 32 dB	
	Broadband receiver	Tuneable range from 75 MHz to 6 GHz, maximum receiver bandwidth 200 MHz	
		Receiver gain range: 30 dB	
		2.3 Hz typical LO step size	
Environmental	Temperature	See Ordering Options (air flow requirements >400 LFM)	
		Storage Temperature: -40° to +85°C	
	Vibration	1G, 5 to 500 Hz on each axis	
		30Gs each axis	
	-	5 to 95% non-condensing	
Front Panel	Interface Connectors	10x SSMC Front Panel Connector	
	LEDs	Status	
Software Support	Operating System	Agnostic	
Other			
MTBF	MIL Hand book 217-F@ TBD hrs		
Certifications	Designed to meet FCC, CE and UL certifications, where applicable		
Standards	VadaTech is certified to both the ISO9001:2015 and AS9100D standards		
Warranty	Two (2) years, see VadaTech Terms and Conditions		

INTEGRATION SERVICES AND APPLICATION-READY PLATFORMS

VadaTech has a full ecosystem of OpenVPX, ATCA and MTCA products including chassis platforms, shelf managers, AMC modules, Switch and Payload Boards, Rear Transition Modules (RTMs), Power Modules, and more. The company also offers integration services as well as preconfigured Application-Ready Platforms. Please contact VadaTech Sales for more information.

Ordering Options

FMC239 - 0B0-000-0HJ

B = VCXO	H = Operating Temperature
0 = 100 MHz 1 = 122.88 MHz 2 = 153.6 MHz 3 = Reserved 4 = Reserved	0 = Commercial (-5° to +55°C) 1 = Industrial (-20° to +70°C) 2 = Extended (-40° to +80°C)
	J = Conformal Coating
	0 = No coating 1 = Humiseal 1A33 Polyurethane 2 = Humiseal 1B31 Acrylic

Related Products

AMC515



- AMC FPGA carrier for FMC per VITA 57
- AMC Ports 4-11 are routed to FPGA (protocols such as PCIe, SRIO, XAUI, etc. are FPGA programmable)
- Xilinx Virtex-7 XC7V2000T in 1925 package

FMC108



- Single width FMC per VITA 57
- Two QSPF+ cages for 10GbE/SRIO/PCIE and Aurora
- Re-driver on both ports for a better signal quality

FMC223



- Single module AD9739 DAC 14-bit @ 2.5 GSPS
- 2 Vpp differential Analog output swing
- Programmable DSP clock

Contact

VadaTech Corporate Office

198 N. Gibson Road, Henderson, NV 89014 Phone: +1 702 896-3337 | Fax: +1 702 896-0332

Asia Pacific Sales Office

7 Floor, No. 2, Wenhu Street, Neihu District, Taipei 114, Taiwan Phone: +886-2-2627-7655 | Fax: +886-2-2627-7792

VadaTech European Sales Office

VadaTech House, Bulls Copse Road, Southampton, SO40 9LR Phone: +44 2380 016403

info@vadatech.com | www.vadatech.com

Choose VadaTech

We are technology leaders

- · First-to-market silicon
- Constant innovation
- · Open systems expertise

We commit to our customers

- · Partnerships power innovation
- · Collaborative approach
- Mutual success

We deliver complexity

- · Complete signal chain
- · System management
- · Configurable solutions

We manufacture in-house

- · Agile production
- · Accelerated deployment
- AS9100 accredited





Trademarks and Disclaimer

The VadaTech logo is a registered trademark of VadaTech, Inc.

Other registered trademarks are the property of their respective owners.

AdvancedTCA™ and the AdvancedMC™ logo are trademarks of the PCI Industrial Computers Manufacturers Group. All rights reserved.

Specification subject to change without notice.