# **VPX517**

# FPGA FMC Carrier, Xilinx Kintex-7, 3U VPX



# **Key Features**

- 3U FPGA carrier for FPGA Mezzanine Card (FMC) per VITA 46 and VITA 57
- Xilinx Kintex-7 410T FPGA in FFG-900 package
- High-performance clock jitter cleaner
- VHDL reference design with source code
- Protocols such as PCle, SRIO, 10GbE/40GbE, etc. are FPGA programmable
- 2.5 GB of DDR3 Memory
- Compatible with VadaTech and 3rd party FMCs
- Health Management through dedicated Processor

### **Benefits**

- Reference design with VHDL source code speeds application development
- Electrical, mechanical, software, and system-level expertise in house
- · Full system supply from industry leader
- AS9100 and ISO9001 certified company





### **VPX517**

The VPX517 is a FPGA Carrier (VITA 46) with an FMC (VITA 57) interface. The unit has an onboard, re-configurable FPGA which interfaces directly to the FMC DP0-9 and all FMC LA/HA/HB pairs. The FPGA has interface to two DDR3 memory channels (64-bit wide and 16-bit wide) for a total of 2.5 GB. This allows for large buffer sizes to be stored during processing as well as for queuing the data to the host.

The module supports dual GbE and, dependent on FPGA code loaded, PCle up to Gen3 (dual x4 or x8 lane), or dual SRIO, 10GbE or 40GbE on P1.

The VPX517 provides health management through a dedicated management processor (including temp, voltage, FRU info, etc.).

The unit is available in a range of temperature and shock/vib specifications per ANSI/VITA 47, up to V3 and OS2.

Please contact VadaTech for details of Conduction Cooled versions.



Figure 1: VPX517

# **Block Diagram**

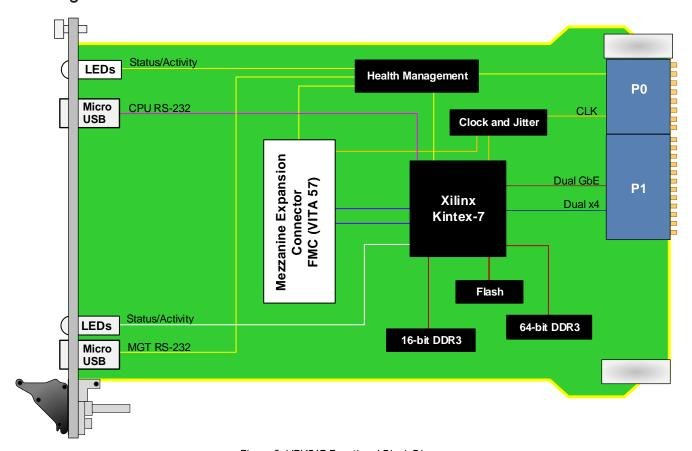


Figure 2: VPX517 Functional Block Diagram

# Front panel

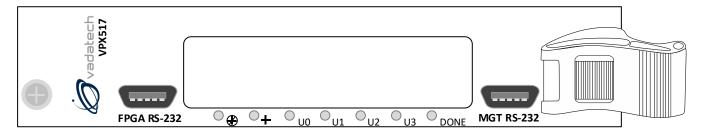


Figure 3: VPX517 Front Panel

# Backplane Pinout

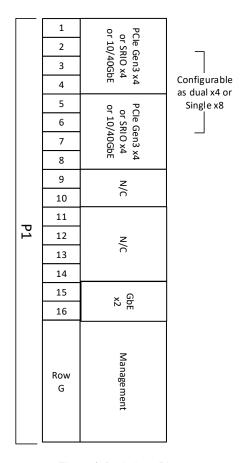


Figure 4: Backplane Pinout

### Reference Design

VadaTech provides an extensive range of Xilinx based FPGA products. The FPGA products are in two categories; FPGA boards with FMC carriers and FPGA products with high speed ADC and DACs. The FPGA products are designed in various architectures such as AMC modules, PCIe cards and Open VPX.

VadaTech provides a reference design implementation for our FPGAs complete with VHDL source code, documentation and configuration binaries. The reference design focuses on the I/O ring of the FPGA to demonstrate low-level operation of the interconnections between the FPGA and other circuits on the board and/or backplane. It is designed to prove out the hardware for early prototyping, engineering/factory diagnostics and customer acceptance of the hardware, but it does not strive to implement a particular end application. The reference VHDL reduces customer time to develop custom applications, as the code can be easily adapted to meet customer's application requirements.

The reference design allows you to test and validate the following functionality (where supported by the hardware):

- Base and Fabric channels
- Clocks
- Data transfers
- Memory
- User defined LEDs

Xilinx provides Vivado Design Suite for developing applications on Xilinx based FPGAs. VadaTech provides reference VHDL developed using the Vivado Design Suite for testing basic hardware functionality. The reference VHDL is provided royalty free to use and modify on VadaTech products, so can be used within applications at no additional cost. However, customers are restricted from redistributing the reference code and from use of this code for any other purpose (e.g. it should not be used on non-VadaTech hardware).

The reference VHDL is shipped in one or more files based on a number of ordering options. Not all ordering options have an impact on the FPGA and a new FPGA image is created for those options that have direct impact on the FPGA. Use the correct reference image to test your hardware. For more information, refer to the FPGA reference design manual for your device which can be accessed from the customer support site along with the reference images.

### Supported Software

- Default FPGA image stored in flash memory
- Linux BSP
- Build Scripts
- Device Driver
- Reference application projects for other ordering options

The user may need to develop their own FPGA code or adapt VadaTech reference code to meet their application requirements. The supplied precompiled images may make use of hardware evaluation licenses, where necessary, instead of full licenses. This is because VadaTech does not provide licenses for the Vivado tool or Xilinx IP cores, so please contact Xilinx where these are required.

Xilinx also provides System Generator tools for developing Digital Signal Processing (DSP) applications.

See the following links:

Xilinx Vivado Design Suite, Xilinx System Generator for DSP.

# Specifications

Architecture				
Physical	Dimensions	3U, 1" pitch		
Configuration				
Power		~20W (dependent on FPGA load and FMC)		
Front Panel	FMC	Single FMC slot		
	Micro USB	RS-232 from FPGA and RS-232 from Health Management		
	LEDs	User defined by the FPGA and Health Management		
VPX Interfaces	Slot Profiles	See Ordering Options		
	Rear IO	Dual x4 fabric on P1 (PCIe Gen3/10GbE/40GbE/SRIO per FPGA load)		
		Dual GbE on P1		
	Power Supplies	On P0: VS1 = 12V		
		Aux voltage for the management processor		
Other				
MTBF	MIL Hand book 217-F@ TBD hrs			
Certifications	Designed to meet FCC, CE and UL certifications, where applicable			
Standards	VadaTech is certified to both the ISO9001:2015 and AS9100D standards			
Warranty	Two (2) years, see VadaTech Terms and Conditions			

#### INTEGRATION SERVICES AND APPLICATION-READY PLATFORMS

VadaTech has a full ecosystem of OpenVPX, ATCA and MTCA products including chassis platforms, shelf managers, AMC modules, Switch and Payload Boards, Rear Transition Modules (RTMs), Power Modules, and more. The company also offers integration services as well as preconfigured Application-Ready Platforms. Please contact VadaTech Sales for more information.

# **Ordering Options**

#### VPX517 - A0C-DEF-GHJ

A = VPX Connector Type	D = FPGA Speed	G = Applicable Slot Profiles	
0 = Standard 50u Gold Rugged 1 = KVPX Connectors	0 = Reserved 1 = High 2 = Highest	0 = 5 HP	
	E = Clock Holdover Stability	H = Environmental	
	0 = Standard (XO) 1 = Stratum-3 (TCXO)	See Environmental Specification	
C = FPGA	F = PCle Option (P1) for Data Port 1/2	J = Conformal Coating	
0 = Reserved 1 = Reserved 2 = XC7K410T	0 = No PCIe 1 = PCIe/None 2 = None/PCIe 3 = PCIe/PCIe	0 = No coating 1 = Humiseal 1A33 Polyurethane 2 = Humiseal 1B31 Acrylic	

For operational reasons VadaTech reserves the right to supply a higher speed FPGA device than specified on any particular order/delivery at no additional cost, unless the customer has entered into a Revision Lock agreement with respect to this product.

#### **Environmental Specification**

Air Cooled			Conduction Cooled		
Option H	H = 0	H = 1	H = 2	H = 3	H = 4
Operating Temperature	AC1* (0°C to +55°C)	AC3* (-40°C to +70°C)	CC1* (0°C to +55°C)	CC3* (-40°C to +70°C)	CC4* (-40°C to +85°C)
Storage Temperature	C1* (-40°C to +85°C)	C3* (-50°C to +100°C)	C1* (-40°C to +85°C)	C3* (-50°C to +100°C)	C3* (-50°C to +100°C)
Operating Vibration	V2* (0.04 g2/Hz max)	V2* (0.04 g2/Hz max)	V3* (0.1 g2/Hz max)	V3* (0.1 g2/Hz max)	V3 (0.1 g2/Hz max)
Storage Vibration	OS1* (20g)	OS1* (20g)	OS2* (40g)	OS2* (40g)	OS2* (40g)
Humidity	95% non-condensing	95% non-condensing	95% non-condensing	95% non-condensing	95% non-condensing

Notes: \*Nomenclature per ANSI/VITA 47. Contact local sales office for conduction cooled (H = 2, 3, 4).

### **Related Products**

#### FMC109



0: 1 11

FMC per VITA 57

- Single module
- Quad SPF/SPF+ cages for quad ports

FMC211



- FMC per VITA 57
- ADC @ 2.6 GSPS (EV10AS150B)
- 5 GHz Full Power Input Bandwidth (–3dB)

FMC228



- FMC per VITA 57
- Quad ADC based on AD9234 (1 GSPS or 500 MSPS)
- Option for Direct RF sampling clock via front panel

### **Contact**

VadaTech Corporate Office

198 N. Gibson Road, Henderson, NV 89014 Phone: +1 702 896-3337 | Fax: +1 702 896-0332

Asia Pacific Sales Office

7 Floor, No. 2, Wenhu Street, Neihu District, Taipei 114, Taiwan Phone: +886-2-2627-7655 | Fax: +886-2-2627-7792

VadaTech European Sales Office

VadaTech House, Bulls Copse Road, Southampton, SO40 9LR Phone: +44 2380 016403

info@vadatech.com | www.vadatech.com

### **Choose VadaTech**

#### We are technology leaders

- · First-to-market silicon
- · Constant innovation
- · Open systems expertise

#### We commit to our customers

- · Partnerships power innovation
- · Collaborative approach
- Mutual success

#### We deliver complexity

- · Complete signal chain
- · System management
- · Configurable solutions

#### We manufacture in-house

- · Agile production
- · Accelerated deployment
- · AS9100 accredited





#### **Trademarks and Disclaimer**

The VadaTech logo is a registered trademark of VadaTech, Inc. Other registered trademarks are the property of their respective owners.

AdvancedTCA™ and the AdvancedMC™ logo are trademarks of the PCI Industrial Computers Manufacturers Group. All rights reserved.

Specification subject to change without notice.

