VT842

MTCA 1U Chassis Platform with SFP+, 6 AMC Slots



Key Features

- MicroTCA 1U 19" rack mount chassis platform
- Six mid-size AMC slots per 1U Carrier or two double module mid-size with two mid-size AMC slots
- Cascade any number of 1U Carriers for Fabric expansion and management
- Management can run as Shelf/MCMC (MicroTCA Carrier Management Controller) or MCMC
- AMC.1, AMC.2, AMC.3 and AMC.4 compliant
- Telecom/GPS Clock on TCLKA, TCLKB, TCLKC and TCLKD and Fabric Clock on FCLK
- Telco Alarm and Carrier Locator
- Dual SFP+ for 10GbE
- GbE Managed Layer Two (ports 0 and 1)

Benefits

- 1U chassis in 19" rackmount
- Scorpionware Shelf Management Software included
- Electrical, mechanical, software, and system-level expertise in house
- AS9100 and ISO9001 certified company
- Full system supply from industry leader





vadatech

VT842

The VT842 is a 1U MTCA chassis that provides six mid-size AMC slots that can accept any of the following Fabrics: PCIe, SRIO or 10GbE on ports 4 to 7 and 8 to 11, AMC.2 (ports 0 and 1) and AMC.3 (ports 2 and 3 are routed to adjacent slots). Ports 12-15 are routed to ports 17-20 of adjacent AMC slot. It provides FLCK, TCLKA, TCLKB, TCLKC and TCLKD to each AMC.

The VT842 has redundant Cooling Units. The Air Filter and Fan Trays are all hot swappable. The Power Entry Module (PEM) is removable for ease of serviceability.

The VT842 runs VadaTech proven second generation Management software based on its VT002 product. The shelf manager implements IPMI management, FRU management, and shelf environment management for power, thermal, E-keying, etc. The VT002 can run as the Shelf/MCMC or MCMC.

The VT842 has dual SFP+ on the front panel when utilizing the 10GbE as a fabric.



Figure 1: VT842 Chassis Front View



Figure 2: VT842 Chassis Rear View

Power Supplies

The VT842 input power is from DC (-36V to -75V) or Universal AC.

Cooling and Temperature Sensors

The VT842 has intelligent Cooling Units that are removable. The cooling airflow is from right to left. There are Temperature sensors throughout the chassis that monitors the intake and the outtake air temperature.

Scorpion[™] Software

VadaTech's Scorpionware software can be used to access information about the current state of the Shelf or the Carrier, obtain information such as the FRU population, or monitor alarms, power management, current sensor values, and the overall health of the Shelf. The software GUI is very powerful, providing a Virtual Carrier and FRU construct for a simple, effective interface.

Front Panel

The front panel provides six AMC slots. The front I/O interface provides out of band 10/100 Ethernet (it interfaces to the Shelf Manager/MCMC directly), Serial interface (RS-232) to the Shelf Manger/MCMC, Dual GbE to the on-board GbE Switch, Dual SFP+ to the 10GbE Fabric, Serial interface (RS-232) to the power module, GPS/Telco clock, as well as provide status indication such as Telco Alarm, Health Monitoring LED, etc.

The front panel also has dual hot swappable Fan Tray.

Managed Layer 2 GbE

The GbE layer two managed switch fabric routes GbE to each of the AMC slots. The GbE fabric has an interface to the on-board Carrier/Shelf manager. It also has a port routed to the front for uplink. Ethernet/IEEE 802.3 Packet size (64 bytes to 1522 bytes) with Jumbo packets up to 9216 bytes.

Telecom, GPS and Fabric Clocks

The MTCA specification defines a set of clocks for Telecom and non-Telecom applications. The VadaTech VT841 has the most sophisticated clocking distribution in the market to meet the most stringent requirements such as wireless infrastructure, high speed A/D, etc. The VT841 has three types of clocks defined:

- Telecom clock
- GPS clock
- Fabric clock

The VT842 has two SMA clock connectors on the front panel. One is used as an external reference clock and the second one is an output for expansion. This provides the most flexibility to the overall system architecture.

10 GbE Layer 3 Managed Switch

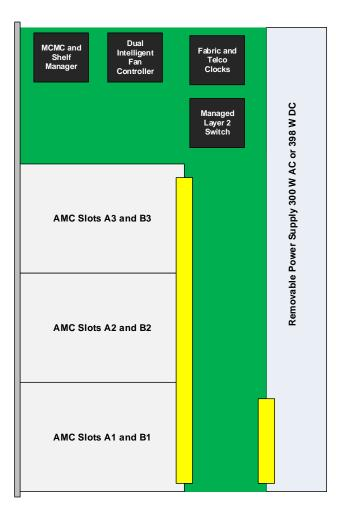
The 10GbE switch fabric is layer two/three managed and each of the AMC modules has a 10GbE interface to the Fabric. This switch has the richest set of features in the market by running carrier grade management software under Linux.

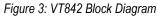
Fabrics on Ports 4-7 and 8-11

The VT842 supports the following fabrics:

- PCle Gen 2
- 10 GbE layer three managed (option for unmanaged)
- SRIO

Block Diagram





Chassis Layout

Chassis Layout Front View

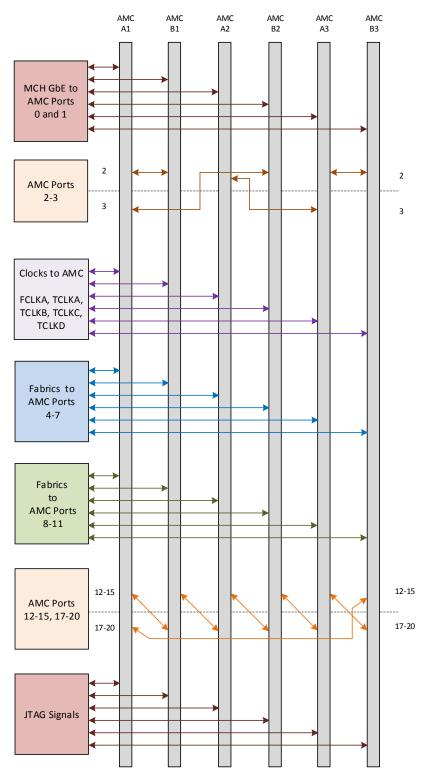
0		Integrated MCH	AMC B3	AMC B2	AMC B1	0
0			AMC A3	AMC A2	AMC A1	0

Chassis Layout Rear View

Removable AC or DC Supply

Figure 4: VT842 Chassis Layout

Backplane Connections



NOTE: Since the PCIe Fabric has 12 ports of x4 (48 lanes total) there is option to run all the ports as x8 (on ports 4 to 11) or single dual x4. With the SRIO there are two options, SRIO x4 on all the ports 8-11 or on slots B2 and B3 only.

Figure 5: VT842 Backplane Connections

Specifications

Architecture				
Physical	Dimensions			
		Depth: 13"		
		Height: 1U		
Туре	MTCA Chassis	6 AMC.0 single module, (mid-size slots)		
Standards				
AMC	7 1**	AMC.0, AMC.1, AMC.2, AMC.3 and AMC.4		
MTCA		MicroTCA.0		
Module Management	IPMI	IPMI v2.0		
PCIe Lanes		PCIe x1, x2, x4 or x8 lanes on each AMC slot		
SRIO Lanes		Each AMC slot has two x4 (ports 4-7 and 8-11)		
10 GbE	Lanes	Each AMC slot has a dual XAUI interface (ports 4-7 and 8-11)		
GbE		Two GbE SerDes per AMC (ports 0 and 1)		
Telecom Clock	MVLDS	TCLKA, TCLKB, TCLKC and TCLKD per AMC.0		
Fabric Clock	HCSL	100 MHz HCSL per AMC.1		
Configuration				
Power VT842 300 W AC supply, 110		300 W AC supply, 110 to 240 V AC with frequency from 47 to 63 Hz or		
		398 W DC: -36 V to -75 V		
Environmental	Temperature	Operating Temperature: -5° to 55°C		
		Storage Temperature:40° to +70°C		
	Altitude	10, 000 ft operating		
		40, 000 ft non-operating		
	Relative Humidity	5 to 95% non-condensing		
Front Panel	LEDs	IPMI management LEDs, Activity, Link and PCIe Good Lane		
	Interface	MGT 10/100, MGT RS-232, PM RS-232, Telco Alarm, Chassis Locator, JTAG, Clocks, Dual GbE via RJ-45 and Dual 10 GbE via Dual SFP+		
Cooling		Right to Left		
Other				
MTBF	MIL Hand book 217-F@ T	d book 217-F@ TBD hrs		
Certifications	Designed to meet FCC, C	Designed to meet FCC, CE and UL certifications, where applicable		
Standards	VadaTech is certified to be	tified to both the ISO9001:2000 and AS9100B:2004 standards		
Warranty	Two (2) years			

INTEGRATION SERVICES AND APPLICATION-READY PLATFORMS

VadaTech has a full ecosystem of OpenVPX, ATCA and MTCA products including chassis platforms, shelf managers, AMC modules, Switch and Payload Boards, Rear Transition Modules (RTMs), Power Modules, and more. The company also offers integration services as well as preconfigured Application-Ready Platforms. Please contact VadaTech Sales for more information.

Ordering Options

VT842 – ABC-DEF-GHJ

A = Management Software	D = SFP+ TXCVRs Port 0	G = Power Module	
1 = MCMC 2 = MCMC and Shelf Manager	0 = No SFP+ 1 = 10GBASE-SR 2 = Reserved 3 = 10GBASE-LRM 4 = 10GBASE-LR	0 = AC Universal 1 = DC -36 to -75 V	
B = JTAG Switch Module (JSM)	E = SFP+ TXCVRs Port 1	H = Temperature Range	
0 = No JSM 1 = JSM included	0 = No SFP+ 1 = 10GBASE-SR 2 = Reserved 3 = 10GBASE-LRM 4 = 10GBASE-LR	1 = Commercial 2 = Industrial	
C = Fabric on Ports 4-7 and 8-11	F = Telecom/GPS Clock	J = Conformal Coating	
0 = No Fabric 1 = 10GbE Full Managed Layer 2/3 2 = 10GbE Light Managed 3 = PCIe Gen2 on ports 4-7 and 10GbE on ports 8-11	0 = No Telecom/GPS Clock 1 = Clock Distribution only 2 = Telecom TCXO* 3 = GPS TCVCXO* 30.72 MHz** 4 = GPS TCVCXO* 10.00 MHz** 5 = Reserved	0 = No coating 1 = Humiseal 1A33 polyurethane 2 = Humiseal 1B31 acrylic	

Notes: *The crystal oscillator is Stratham-3, for lower cost solutions contact VadaTech Sales. **Frequencies from 8 MHz to 52 MHz are available.

Related Products

AMC516



- AMC FPGA carrier for FMC per VITA 57
- Xilinx Virtex-7 690T FPGA in FFG-1761 package with optional P2040
- AMC Ports 12-15 and 17-20 are routed to the FPGA

AMC526



- Dual AD9625 ADC, 12-Bit @ 2.6 GSPS in single module, mid-size
- Xilinx Virtex-7 690T FPGA in FFG-1761 package
- Quad bank QDR-II+ memory (576 Mb total) and 1Gb DDR3

AMC720



- Single module, mid-size per AMC.0
- Intel® Xeon™ E3 processor
- Up to 16 GB of DDR3 w/ ECC and 32 GB Flash

Contact

VadaTech Corporate Office

198 N. Gibson Road, Henderson, NV 89014 Phone: +1 702 896-3337 | Fax: +1 702 896-0332

Asia Pacific Sales Office

7 Floor, No. 2, Wenhu Street, Neihu District, Taipei 114, Taiwan Phone: +886-2-2627-7655 | Fax: +886-2-2627-7792

VadaTech European Sales Office

VadaTech House, Bulls Copse Road, Southampton, SO40 9LR Phone: +44 2380 016403

info@vadatech.com | www.vadatech.com

Choose VadaTech

We are technology leaders

- First-to-market silicon
- Constant innovation
- Open systems expertise

We commit to our customers

- Partnerships power innovation
- Collaborative approach
- Mutual success

We deliver complexity

- Complete signal chain
- System management
- Configurable solutions

We manufacture in-house

- Agile production
- Accelerated deployment
- AS9100 accredited



Trademarks and Disclaimer

The VadaTech logo is a registered trademark of VadaTech, Inc. Other registered trademarks are the property of their respective owners. AdvancedTCA[™] and the AdvancedMC[™] logo are trademarks of the PCI Industrial Computers Manufacturers Group. All rights reserved. Specification subject to change without notice.

> © 2018 VadaTech Incorporated. All rights reserved. DOC NO. 4FM737-12 REV 01 | VERSION 2.2– OCT/18

