

VT853 – μTCA 1U Chassis Platform with Front to Back Cooling, 6 AMC Slots



KEY FEATURES

- MicroTCA 1U 19" rack mount chassis platform
- Six mid-size AMC slots per 1U Carrier or two double module mid-size with two mid-size AMC slots
- Front to back cooling
- Cascade any number of 1U Carriers for Fabric expansion and management
- Management can run as Shelf/MCMC (MicroTCA Carrier Management Controller) or MCMC
- AMC.1, AMC.2, AMC.3, AMC.4 compliant
- PCle, SRIO, 10GbE available on ports 4 to 7 and 8 to 11
- · GbE Managed Layer Two (ports 0 and 1)
- Telco Alarm and Carrier Locator
- Telecom/GPS Clock on TCLKA, TCLKB, TCLKC and TCLKD and Fabric Clock on FCLK
- Redundant Cooling Units (CU)
- Removable Air Filter and Fan Trays
- IPMI 2.0 compliant
- RoHS compliant



Benefits of Choosing VadaTech

- 1U chassis in 19" rackmount
- Scorpionware Shelf Management Software included at no additional cost
- Electrical, mechanical, software, and system-level expertise in house
- Full ecosystem of front and rear boards, enclosures, specialty modules, and test/dev products from one source
- AS9100 and ISO9001 certified company

The VT853 is a 1U μ TCA chassis that provides six mid-size AMC slots that can accept any of the following Fabrics: PCIe, SRIO or 10GbE on ports 4 to 7 and 8 to 11, AMC.2 (ports 0 and 1) and AMC.3 (ports 2 and 3 are routed to adjacent slots). The chassis also routes ports 12-15 to 17-20 of the adjacent slot. It provides FLCK, TCLKA, TCLKB, TCLKC and TCLKD to each AMC.

The VT853 ports 4-7 and 8-11 are routed so that any mix of the fabrics are allowed (for example ports 4-7 could be PCle and 8-11 could be 10GbE). Contact VadaTech for ordering options.

The VT853 has redundant Cooling Units. The Air Filter and Fan Trays are all hot swappable. The Power Entry Module (PEM) is removable for ease of serviceability.

The VT853 runs VadaTech proven second generation Management software based on its VT002 product. The shelf manager implements IPMI management, FRU management, and shelf environment management for power, thermal, E-keying, etc. The VT002 can run as the Shelf/MCMC or MCMC.

The input power is from DC (-36V to -75V).

VT853 – µTCA 1U Chassis Platform with Front to Back Cooling, 6 AMC Slots

COOLING AND TEMPERATURE SENSORS

The VT853 has intelligent Cooling Units that are removable. The cooling airflow is from front to back. There are Temperature sensors throughout the chassis that monitors the intake and the outtake air temperature.

SCORPIONWARE™ SOFTWARE

VadaTech's Scorpionware software can be used to access information about the current state of the Shelf or the Carrier, obtain information such as the FRU population, or monitor alarms, power management, current sensor values, and the overall health of the Shelf. The software GUI is very powerful, providing a Virtual Carrier and FRU construct for a simple, effective interface.

FRONT PANEL

The VT853 front panel provides six AMC slots. The I/O interfaces with the chassis to provide out of band 10/100 Ethernet which interfaces to the Shelf Manager/MCMC directly, Serial interface (RS-232) to the Shelf Manager/MCMC, Dual GbE link to the on board GbE Switch, Dual QSFP to the Fabric, Serial interface RS-232 to the power module, GPS/Telco clock, as well as provide status indication such as Telco Alarm, Health Monitoring LED, etc..

MANAGED LAYER2 GBE

The GbE layer two managed switch fabric routes GbE to each of the AMC slots. The GbE fabric has an interface to the on-board Carrier/Shelf manager. It also has a port routed to the front for uplink. Ethernet/IEEE 802.3 Packet size (64 bytes to 1522 bytes) with Jumbo packets up to 9216 bytes.

TELECOM, GPS AND FABRIC CLOCKS

The µTCA specification defines a set of clocks for Telecom and non-Telecom applications. The VadaTech VT853 has the most sophisticated clocking distribution in the market to meet the most stringent requirements such as wireless infrastructure, high speed A/D, etc. The VT853 has three types of clocks defined:

- Telecom clock
- GPS clock
- Fabric clock

The VT853 has two SMA clock connectors on the front panel. One is used as an external reference clock and the second one is an output for expansion. This provides the most flexibility to the overall system architecture.

10 GBE LAYER 3 MANAGED SWITCH

The 10GbE switch fabric is layer two/three managed and each of the AMC modules has a 10GbE interface to the Fabric. This switch has the richest set of features in the market by running carrier grade management software under Linux.

FABRICS ON PORTS 4-7 AND 8-11

The VT853 supports the following fabrics:

- PCle Gen 2
- 10 GbE layer three managed (option for unmanaged)
- SRIO



CHASSIS CONFIGURATION

Chassis Layout Front View

			enassis Eayout Front v		Air Intake
0	Integrated MCH	AMC B3	AMC B2	AMC B1	Fan WWW C
0		AMC A3	AMC A2	AMC A1	Tray

Chassis Layout Rear View

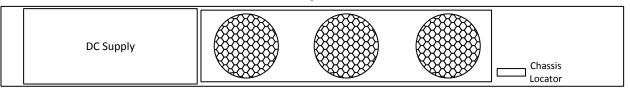


Figure 1: Chassis Layout

BACKPLANE CONNECTIONS

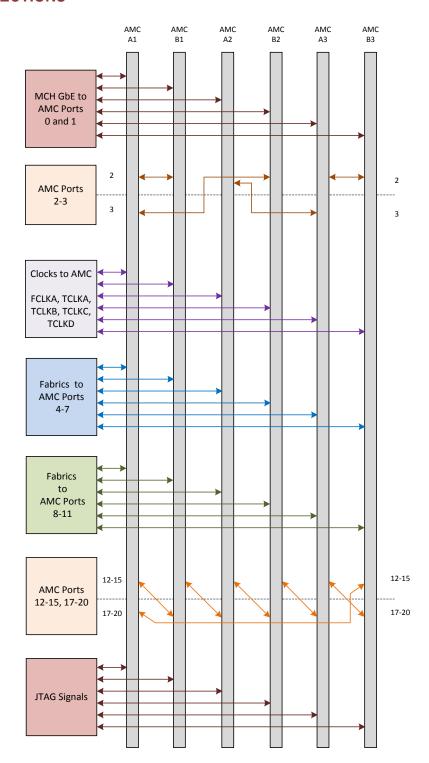


Figure 2: Backplane Connections



BLOCK DIAGRAM

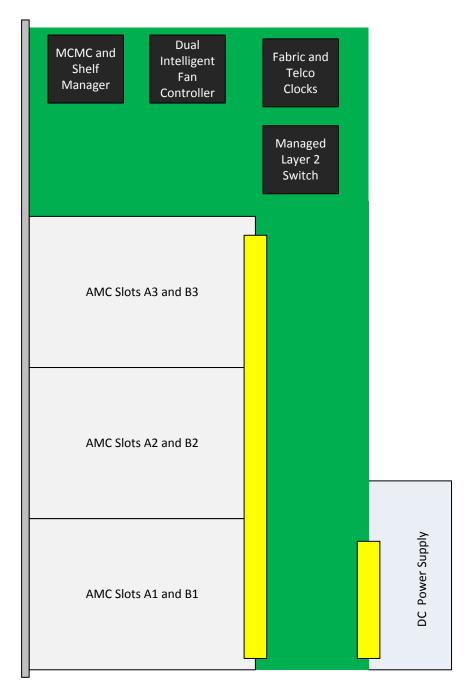


Figure 3: Top Level Block Diagram



VT853 – µTCA 1U Chassis Platform with Front to Back Cooling, 6 AMC Slots

SPECIFICATIONS

Architecture				
Physical	Dimensions	Height 1U		
		Width 19"		
		Depth 11.47" (291 mm)		
Туре	μTCA Chassis	Six AMC.0 single module, mid-size slots		
Standards				
AMC	Туре	AMC.0, AMC.1, AMC.2, AMC.3 and AMC.4		
μΤCA	Type	MicroTCA.0		
Module Management	IPMI	IPMI version 2.0		
PCle	Lanes	PCle x1, x2, x4 on each AMC slot		
SRIO	Lanes	Each AMC slot has x4		
10 GbE	Lanes	Each AMC slot has a XAUI interface (
GbE	Lanes	Two GbE SerDes per AMC (ports 0 and 1)		
Telecom Clock	MVLDS	TCLKA,TCLKB, TCLKC and TCLKD per AMC.0		
Fabric Clock	HCSL	100 MHz HCSL per AMC.1		
Configuration				
Power	VT853	392W DC		
		Input supply: -36V to -75V		
Environmental	Temperature	Operating Temperature: 0° to 55° C		
		Storage Temperature: –40° to +70° C		
	Altitude	10,000 ft operating		
		40,000 ft non-operating		
	Relative Humidity	5 to 95 percent, non-condensing		
Front Panel	LEDs	IPMI management LEDs, Activity, Link and PCIe Good Lane		
	Interface	MGT 10/100, MGT RS-232, PM RS-232, JTAG, Telco Alarm, Clocks, Dual GbE via RJ-45		
Conformal Coating		and 10 GbE via dual QSFP Humiseal 1A33 Polyurethane (Optional)		
Comornial Coaling		Humiseal 1B31 Acrylic (Optional)		
Other		Humiseal TBS LACIVIIC (Optional)		
Other MTBF	MIL Hand book 217-F @ TBD Hrs			
Certifications		Designed to meet FCC, CE and UL certifications where applicable		
Standards	VadaTech is certified to both the ISO9001:2000 and AS9100B:2004 standards			
Warranty				
vvarranty	iwo (2) years			

INTEGRATION SERVICES AND APPLICATION-READY PLATFORMS

 $Vada Tech \ has \ a \ full \ ecosystem \ of \ ATCA \ and \ \mu TCA \ products \ including \ chassis \ platforms, \ shelf \ managers, \ AMC \ modules, \ Switch \ and \ Payload \ Boards, \ Rear \ Transition \ Modules \ (RTM), \ Power \ Modules, \ and \ more. \ The \ company \ also \ offers \ integration \ services \ as \ well \ as \ pre-configured \ Application-Ready \ Platforms. \ Please \ contact \ Vada Tech \ Sales \ for \ more \ information.$

Trademarks and Disclaimer

The VadaTech logo is a registered trademark of VadaTech, Inc. Other registered trademarks are the property of their respective owners. AdvancedTCA™ and the AdvancedMC™ logo are trademarks of the PCI Industrial Computers Manufacturers Group. All rights reserved. Specification subject to change without notice.



VT853 – µTCA 1U Chassis Platform with Front to Back Cooling, 6 AMC Slots

ORDERING OPTIONS

VT853 - ABC - 0E0 - GHJ

A = Management Software

1 = MCMC

2 = MCMC and Shelf Manager

B = JTAG Switch Module

0 = Without JSM

1 = With JSM

C = Fabric on Ports 4-7 and 8-11

1 = Reserved

2 = PCle Gen2 on ports 4-7 and 8-11

3 = SRIO

4 = 10GbE Light Managed

5 = 10GbE Full Managed Layer 2/3

6 = PCle Gen2 on ports 4-7 and Point to Point on A1 to B1, A2 to A3 and B2 to B3 on ports 8-11

7 = SRIO (8-11 not available on B1, A1, A3 and B3)

8 = PCle Gen2 on ports 4-7 and 10GbE on ports 8-11

E = Telecom/GPS Clock

0 = None

1 = Clock Distribution only

2 = Telecom TCXO**

3 = GPS TCVCXO** 30.72MHz†

4 = GPS TCVCXO** 10.00MHz†

5 = Reserved

G = Power Module

0 = DC - 36 to - 75 V

1 = Reserved

H = Temperature Range

1 = Commercial

2 = Industrial

J = Conformal Coating

0 = None

1 = Humiseal 1A33 Polyurethane

2 = Humiseal 1B31 Acrylic

RELATED PRODUCTS



AMC516
AMC FPGA Carrier for FMC, Virtex-7



AMC526 AMC Dual ADC, Virtex-7, 12-Bit @ 2.6 GSPS



AMC720 Xeon E3-1125 Processor AMC

CONTACT US

VadaTech Corporate Office

198 N. Gibson Rd. Henderson, NV 89014

Email: <u>info@vadatech.com</u> Telephone: +1 702 896-3337 Fax: +1 702 896-0332

Asia Pacific Sales Office

7 Floor, No. 2, Wenhu Street, Neihu District, Taipei 114, Taiwan

> Email: <u>info@vadatech.com</u> Telephone: +886-2-2627-7655 Fax: +886-2-2627-7792

VadaTech European Sales Office

VadaTech House, Bulls Copse Road, Southampton, SO40 9LR Email: info@vadatech.com

Telephone: +44 2380 016403



^{**} The Crystal Oscillator is Stratum-3; for lower cost solutions contact VadaTech Sales.

[†] Frequencies from 8 MHz to 52 MHz are available.