# **VTX660**

**8U VPX Chassis, Six 3U Slots** with RTM Support



## **Key Features**

- 8U Open VPX rackmount system platform
- Dedicated Switch/management slot
- Up to five 3U VPX payload slots
- Compatible with 0.8-inch, 0.85-inch and 1.0-inch modules
- Option for conduction cool modules per VITA 48
- Support for Rear Transition Modules (RTMs)
- Redundant cooling in push/pull front-to-back airflow configuration
- Optional JTAG Switch Module (JSM)

### **Benefits**

- Dual 800W AC or 800W DC Power Supply
- Electrical, mechanical, software, and system-level expertise in house
- Full system supply from industry leader
- AS9100 and ISO9001 certified company





## **VTX660**

The VTX660 is an 8U VPX chassis with six 3U VPX slots. The chassis can accept 0.8-inch, 0.85-inch and 1.0-inch pitch modules and is ideal for commercial deployment. <u>The VTX660 has option for conduction cool modules per VITA 48 specification.</u>

#### **Power Supplies**

The VTX660 has dual AC input power supplies to provide 800W with redundancy (1+1) or DC -48V input 800W. The chassis supplies 95W/slot and the AC input is universal.

#### **Cooling and Temperature Sensors**

The VTX660 is designed to meet the ANSI/VITA 65 standard. It provides front to back push/pull cooling (18 CFM per slot at 0.24 in-H2O @ 5000 feet) to the VPX payload and RTM slots.

#### **Backplane**

The backplane provides five 3U VPX payload slots in a star configuration, fully compliant to the VITA 46.0 baseline specification with additional support to the RTMs, compliant to VITA 46.10 and OpenVPX VITA 65.

#### JSM

There is an optional JSM to provide JTAG access to the front.



Figure 1: VTX660 Front View



Figure 2: VTX660 Rear View

## **Backplane Connections**

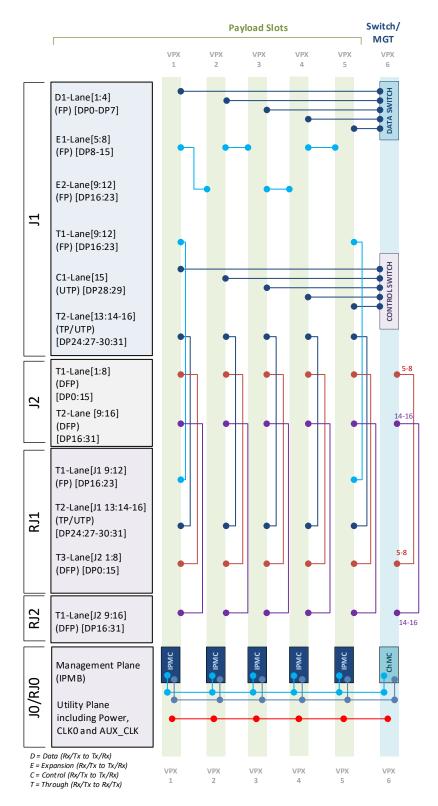


Figure 3: VTX660 Backplane Connections

The initial offering on VTX660 is based on backplane profile BKP3-CEN06\_15.2.2-n. VadaTech can also design additional VITA standard backplane profiles for customer specific applications. Please contact your local sales team for more information.

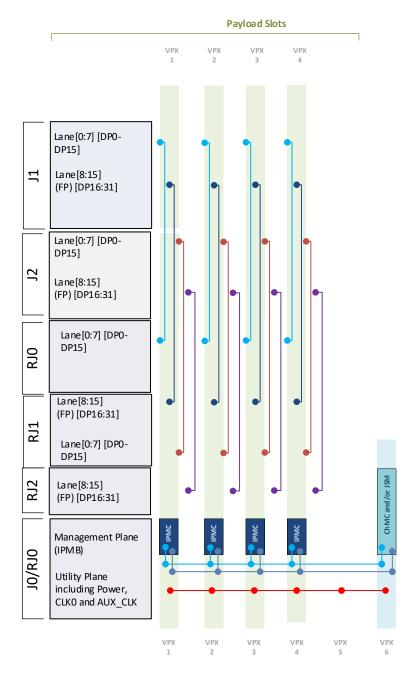


Figure 3A: VTX660 Backplane Connections (four slots front to rear with no interconnect between the slots)

# Chassis Layout



Figure 4: VTX660 Chassis Layout - Front



Figure 5: VTX660 Chassis Layout - Rear

VPX 1	VPX 2	VPX 3	VPX 4	VPX 5	MGT	JSM
----------	----------	----------	----------	----------	-----	-----

Figure 6: VTX660 Chassis Slots Figure 3 routing slots

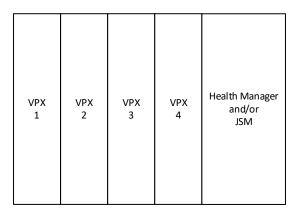


Figure 7: VTX660 Chassis Slots Figure 3A routing slots

3U VPX Power	VPX 1	VPX 2	VPX 3	VPX 4	Health Manager and/or JSM
--------------------	----------	----------	----------	----------	---------------------------------

Figure 8: VTX660 Chassis Slots Figure 3A routing slots with standard 3U VPX Power Modules

## **Specifications**

Architecture			
Physical	Dimensions	Height: 8U	
		Width: 8.5"	
		Depth: 12.5"	
		Weight: TBD	
Туре	VPX Shelf	5 Payload Slot up to 1.0" pitch and a dedicated Switch/management slot	
Standards			
VPX	Туре	VITA 46.0 Baseline Specification; slot profile per option G	
Configuration			
Power	VTX660	800W AC universal input, dual power supply with redundancy (or -48V DC 800W)	
Environmental		See Ordering Options	
Cooling		Front to Back	
Other			
MTBF	MIL Hand book 217-F@ TBD hrs		
Certifications	Designed to meet FCC, CE and UL certifications, where applicable		
Standards	VadaTech is certified to both the ISO9001:2015 and AS9100D standards		
Warranty	One (1) year, see VadaTech Terms and Conditions		

OpenVPX allows for a wide range of pin assignments and use cases. Prior to purchasing VadaTech products as standalone items (i.e., not part of an integrated platform) please consult with VadaTech on the system architecture to ensure compatibility.

#### INTEGRATION SERVICES AND APPLICATION-READY PLATFORMS

VadaTech has a full ecosystem of OpenVPX, ATCA and MTCA products including chassis platforms, shelf managers, AMC modules, Switch and Payload Boards, Rear Transition Modules (RTMs), Power Modules, and more. The company also offers integration services as well as preconfigured Application-Ready Platforms. Please contact VadaTech Sales for more information.

# **Ordering Options**

#### VTX660 - ABC-DE0-GHJ

A = Power Supply	D = JSM	G = Applicable Slot Profile
0 = Single AC (800W) 1 = Dual AC (1+1, 1600W) 2 = Single DC -48V (800W) 3 = Dual DC -48V (1+1, 1600W) 4 = 3U VPX Power Module slot**	0 = No JSM 1 = JSM	0 = Reserved 1 = 5HP, VITA 48.1
B = Card Guide Type*	E = Back plane routing	H = Environmental
0 = Air Cool 1 = Conduction Cool (four slots only, E = 1) 2 = Reserved	0 = Figure 3 1 = Figure 3A (4 slots)	See Environmental Specification
C = VPX Connector Type		J = Conformal Coating
0 = Standard 50u Gold Rugged 1 = KVPX Connectors		0 = No coating 1 = Humiseal 1A33 polyurethane 2 = Humiseal 1B31 acrylic

Notes: \*Applies only to VPX module, RTM card guide is always standard/air-cooled \*\* Power Module is not included and only four slots are allowed

### **Environmental Specification\***

Option H	H = 0	H=1
Operating Temperature	AC1* (-5°C to +55°C)	AC3* (-40°C to +70°C)
Storage Temperature	C1* (-40°C to +85°C)	C3* (-50°C to +100°C)
Operating Vibration	V2* (0.04 g2/Hz max)	V2* (0.04 g2/Hz max)
Storage Vibration	OS1* (20 g)	OS1* (20 g)
Humidity	95% non-condensing	95% non-condensing

#### Notes:

<sup>\*</sup>Please contact VadaTech Sales for other specification.

### **Related Products**

#### VPX518



- AMC FPGA carrier for FMC per VITA 57
- Xilinx Zynq-7000 FPGA in FFG-900 package (XC7Z100 or XC7Z045) with embedded ARM®
- Supported by DAQ Series<sup>™</sup> data

VPX592



- 3U FPGA carrier for FPGA Mezzanine Card (FMC) per VITA 46 and VITA 57
- Xilinx Kintex UltraScale™ XCKU115 FPGA
- High-performance clock jitter cleaner

VPX599



- 3U FPGA Dual DAC and Dual ADC per VITA 46
- Xilinx Kintex UltraScale™ XCKU115 FPGA
- Dual ADC 12-bit @ 6.4 GSPS

## **Contact**

VadaTech Corporate Office

198 N. Gibson Road, Henderson, NV 89014 Phone: +1 702 896-3337 | Fax: +1 702 896-0332

Asia Pacific Sales Office

7 Floor, No. 2, Wenhu Street, Neihu District, Taipei 114, Taiwan Phone: +886-2-2627-7655 | Fax: +886-2-2627-7792

VadaTech European Sales Office

VadaTech House, Bulls Copse Road, Southampton, SO40 9LR Phone: +44 2380 016403

info@vadatech.com | www.vadatech.com

### Choose VadaTech

### We are technology leaders

- · First-to-market silicon
- Constant innovation
- · Open systems expertise

#### We commit to our customers

- · Partnerships power innovation
- Collaborative approach
- Mutual success

### We deliver complexity

- · Complete signal chain
- · System management
- · Configurable solutions

#### We manufacture in-house

- Agile production
- · Accelerated deployment
- · AS9100 accredited





#### **Trademarks and Disclaimer**

The VadaTech logo is a registered trademark of VadaTech, Inc.

Other registered trademarks are the property of their respective owners.

AdvancedTCA™ and the AdvancedMC™ logo are trademarks of the PCI Industrial Computers Manufacturers Group. All rights reserved.

Specification subject to change without notice.